For HVAC, Irrigation, OEM, Commercial and Institutional Applications

Job Name	Contractor
Job Location	Approval
Engineer	Contractor's P.O. No.
Approval	Representative
ippiovai	

LEAD FREE*

Butterfly Valves

Series DBF-03 Full Lug and DBF-04 Wafer

Sizes: 2" - 12" (50-300mm) 200psi (13.8 bar)

Watts Series DBF resilient seated butterfly valves are available in sizes 2"-12" (50-300mm), wafer or lug body design. This series was designed to meet the stringent requirements for HVAC, Irrigation, OEM, Commercial and Institutional applications, and wherever positive shutoff is required for liquids, gases, and slurries. Incorporating a 200psi (13.8 bar) pressure rating for 2"-12" (50-300mm), the Series DBF is standardly constructed of a ductile iron body, an aluminum bronze, ductile iron or 316SS disc, and a 416SS or 316SS shaft. Standard seat materials available include Buna-N, EPDM, and Viton®. A phenolic-backed seat prevents the seat from collapsing or dislodging. In addition to the above features, the Series DBF mounting pad is designed to ISO 5211 standard to accommodate lever handles, gear operators or actuator.

The Watts Series DBF butterfly valves are designed and manufactured for use with ANSI 125 or 150 Class flanges and to comply with API 609 and MSS-SP-67.

Features

Operators – Ten-position handle is standard. An infinite positioning/locking handle is also available on valve sizes 2"-12" (50-300mm). The infinite position Pos-Lok throttle plate incorporates a memory stop and a padlocking device in the fully closed position. Manual, worm-gear operators are available for all valves and are recommended on 8" (200mm) and larger sizes. Watts butterfly valves are also available with electric or pneumatic actuators and chain wheel operators to satisfy a wide variety of requirements.

Shaft – One-piece shaft delivers positive disc-to-seat location with maximum strength. 416SS is standard with aluminum bronze and ductile iron discs and 316SS shaft with stainless steel disc.

Shaft Bushings – Duralon® bushings (3) provide shaft support for proper shaft alignment and minimal shaft deflection.

Shaft Seal – To prevent shaft leakage, the bidirectional shaft seal prevents external contamination of stem area and provides a backup seal to the primary shaft seal formed by the disc/seat interface.

Body – Watts Butterfly Valves are available in Full Lug (DBF-03) and Wafer (DBF-04) types designed for use between ANSI 125 and 150 flanges. Face-to-face dimensions comply with API 609 and MSS-SP-67. All valves are designed to accommodate 2" of insulation. The standard body material is ASTM A-536 ductile iron.



Disc – Disc edge is machined and polished 360° to assure leaktight shutoff while minimizing operating torque. Positive, disc-to-shaft connection is provided by stainless steel precision taper pins that are vibration proof.

Seat – Phenolic-backed, non-collapsible, resilient seat is mechanically secured to provide dead-end service to the full 200psi (13.8 bar) pressure rating. Seat face eliminates the need for flange gaskets. Full 360° sealing isolates the body components from the media and provides the primary shaft seal. Available in EPDM, Buna-N, and Viton®.

Duralon® is a Registered Trademark of Rexnord Corporation

Teflon® is a Registered Trademark of E.I. DuPont de Nemours, Co., Inc.

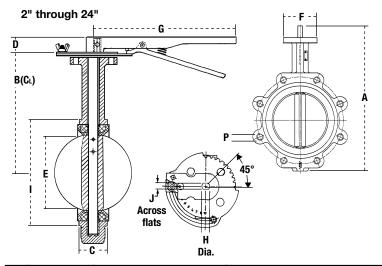
Viton® is a registered trademark of DuPont Dow Elastomers.

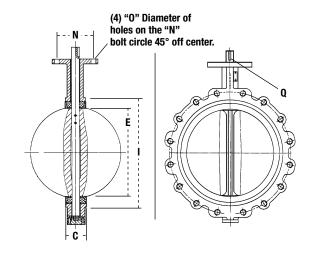
*The wetted surface of this product contacted by consumable water contains less than 0.25% of lead by weight.

Watts product specifications in U.S. customary units and metric are approximate and are provided for reference only. For precise measurements, please contact Watts Technical Service. Watts reserves the right to change or modify product design, construction, specifications, or materials without prior notice and without incurring any obligation to make such changes and modifications on Watts products previously or subsequently sold.



Dimensions





	А		В		С		D		Е		F		G		Н	ı	1		,	
Size	in.	mm	in.	mm	in.	mm	in.	mm	in.	mm	in.	mm	in.	mm	in.	mm	in.	mm	in.	mm
2"	10¾	273	6%	161	15/8	42	11/4	32	21/8	54	31/16	77	10½	267	1/2	13	33/4	95	3/8	9
21/2"	11%	295	67/8	175	13/4	45	11/4	32	29/16	65	31/16	77	10½	267	1/2	13	41/4	108	3/8	9
3"	121/8	308	71/8	181	13/4	45	11/4	32	31//8	79	31/16	77	10½	267	1/2	13	43/4	120	3/8	9
4"	13%	346	71/8	200	2	52	11/4	32	41/8	105	35/8	92	10½	267	5/8	16	61/16	154	3/8	10
5"	141/8	372	8%	213	21/8	54	11/4	32	47/8	124	35/8	92	10½	267	3/4	19	71//8	181	1/2	13
6"	15%	397	81//8	226	23/16	55	11/4	32	61//8	156	35/8	92	10½	267	3/4	19	83/16	208	1/2	13
8"	181//8	479	101/4	260	23/8	60	13/4	45	8	200	41/2	115	14	356	7/8	22	101/4	260	5/8	16
10"	211/4	540	11½	292	25/8	66	13/4	45	97/8	251	41/2	115	14	356	11//8	29	12%	320	3/4	19
12"	24%	626	131/4	337	3	76	1¾	45	111//8	301	5½	140	14	356	11/4	32	14¾	375	11/4	32

For 14" - 24" BF ① Series Dimensional Data, Request Engineering Spec Sheet ES-BF-03-M2/BF-04-M2.

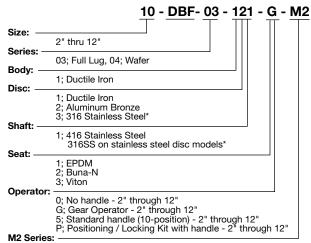
	Top Plate Drilling					Тар	ped Lug D	ata	Key	Weight†				
	N 0		Bolt Circle		No.	Bolt		DBF	-03	DBF-04				
Size	in.	mm	in.	mm	in.	mm	Holes	P	in.	mm	lbs.	kgs.	lbs.	kgs.
2"	21/4	57	1/4	6	43/4	121	4	5/4"-11UNC x 11/4"	-	-	8	3.6	6	2.7
21/2"	21/4	57	1/4	6	51/2	140	4	%"-11UNC x 1%"	_	-	10	4.5	7	3.2
3"	21/4	57	1/4	6	6	150	4	%"-11UNC x 1%"	_	-	10	4.5	7	3.2
4"	23/4	70	3/8	10	71/2	191	8	%"-11UNC x 11/2"	_	-	17	7.7	12	5.4
5"	23/4	70	3/8	10	81/2	216	8	3/4"-10UNC x 13/4"	_	-	25	11.3	16	7.3
6"	23/4	70	3/8	10	91/2	241	8	3/4"-10UNC x 2"	_	-	27	12.2	20	9.1
8"	31/2	89	5/8	16	113/4	298	8	3/4"-10UNC x 21/8"	-	-	40	18.1	29	13.2
10"	31/2	89	5/8	16	141/4	362	12	7/8"-9UNC x 21/4"	_	_	63	28.6	48	21.8
12"	41/4	108	5/8	16	17	432	12	7/8"-9UNC x 21/4"	1/4 x 1	6 x 25	107	48.5	78	35.4

Buna-N, EPDM, Viton							
Size	Normal Conditions WET/DRY						
2"	134/214						
21/2"	190/289						
3"	250/387						
4"	390/644						
5"	600/959						
6"	907/1,542						
8"	1,697/2,919						
10"	2,500/4,857						
12"	3,300/7,071						

CV RATING (Full Open)							
Size	CV Rating						
2"	135						
21/2"	220						
3"	302						
4"	600						
5"	1,022						
6"	1,579						
8"	3,136						
10"	5,340						
12"	8,250						

[†]Weights are for valves with ductile iron or aluminum bronze discs and 10-position lever handles. Refer to Watts' folder F-CDBF for butterfly valve weights with gear actuators, or consult factory.

How to Order Watts Series DBF



Materials

Body: ASTM A-536 Ductile Iron.

Bushing: Duralon (3): Teflon® - Dacron liner bonded

to fiberglass - epoxy resin outer shell.

Stem O-rings: Buna-N

Disc: ASTM A-395 Ductile Iron / Electroless

Nickel Plated.

ASTM B-148 Aluminum Bronze ASTM A-351 type 316SS

Shaft: 416 Stainless Steel

316 Stainless Steel on 316SS Disc Models

Seat: EPDM: +5°F to 248°F (-15°C to +120°C)

Buna-N: +14°F to 176°F (-10°C to +80°C) Viton: -4°F to 302°F (-20°C to +150°C)

Note: Do not use EPDM when hydrocarbons are present.





SO 9001-2008